

LA4280

2-Channel 10W AF Power Amplifier, for Home Stereo, TV Use

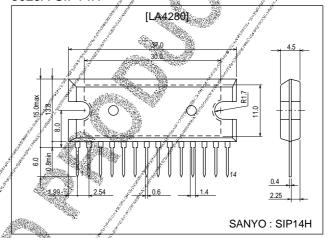
Features

- High-power 2-channel AF power amplifier.
- Low distortion.
- Minimum number of external parts requierd (no bootstrap capacitor requierd).
- Low pop noise at the time of power switch ON/OFF.
- Excellent ripple rejection (58dB typ).
- Wide operating voltage range (10V to 40V).
- External muting available.
- On-chip protector against abnormalities (thermal shutdown, overvoltage).

Package Dimensions

unit:mm

3023A-SIP14H



Specifications

Absolute Maximum Ratings at $Ta = 25^{\circ}C$

	# # #			
Parameter	Symbol	Conditions	Ratings	Unit
Maximum supply voltage	V _{CC} max Quiescent		45	V
Maximum output current	IO peak		4	Α
Allowable power dissipation	Pd max With heat	sink / /	25	W
Operating temperature	/ /Topr	7	-20 to +75	°C
Storage temperature	Tstg	1/	-40 to +150	°C

Operating Conditions at Ta = 25°C

Parameter	Symbol	Conditions	Ratings	Unit
Recommended supply voltage	Voc	J. J.	32	V
Recommended load resistance	RL		8	Ω
Operating voltage range	V _{CC} op //	g*	10 to 40	V

Operating Characteristics at Ta = 25 °C, V_{CC} = 32 V, R_L = 8 Ω , f=1kHz, R_g =600 Ω , See specified test circuit

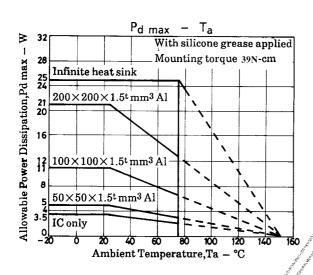
Parameter		Conditions		Ratings		
1 / 1940 Though	Symbol	Conditions	min	typ	max	Unit
Quiescent current	lcco1	Quiescent	30	60	100	mA
Quiescent current	₹ lcco2	MT/SW on	30	56	100	mA
Voltage gain	₹ VG		38	40	42	dB
Voltage gain difference	ΔVG				1.5	dB
Output power	Po1	THD=1%	9.0	10.0		W
Output power	Po2	THD=3%	10.0	11.5		W

Continued on next page

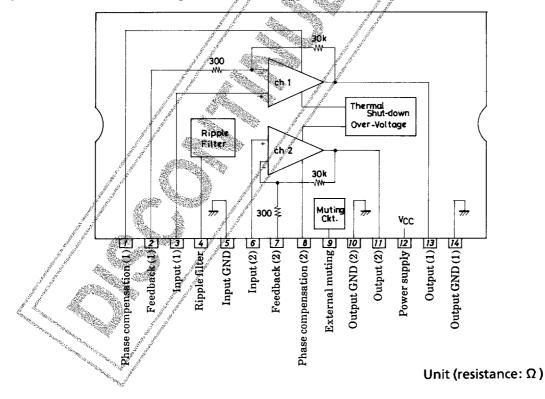
- Any and all SANYO products described or contained herein do not have specifications that can handle applications that require extremely high levels of reliability, such as life-support systems, aircraft's control systems, or other applications whose failure can be reasonably expected to result in serious physical and/or material damage. Consult with your SANYO representative nearest you before using any SANYO products described or contained herein in such applications.
- SANYO assumes no responsibility for equipment failures that result from using products at values that exceed, even momentarily, rated values (such as maximum ratings, operating condition ranges,or other parameters) listed in products specifications of any and all SANYO products described or contained herein.

Continued from preceding page.

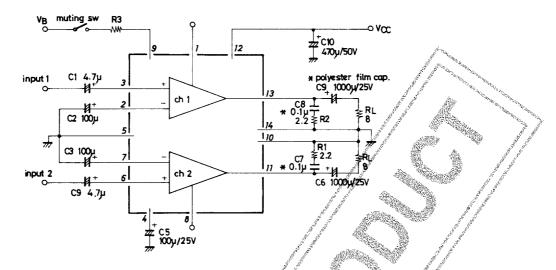
Parameter	Symbol	Conditions	Ratings			Unit
			min	typ	max	Offic
Total harmonic distortion	THD	P _O =2W		0.05	0.20	%
Output noise voltage	V _{NO}	Rg=10kΩ, BW=20Hz to 20kHz	ai.	0.25	1.0	mV
Ripple rejection	SVRR	Rg=10k Ω , f _R =100Hz, V _R =0dBm	./ 45	58		dB
Crosstalk	СТ	Rg=10kΩ	/ 45°	60		dB
Muting	Vo (MT)	MT/SW on, Vi=-5dBm	1	W. W.	·~	dBm



Equivalent Circuit Block Diagram and Pin Assignment



Sample Applicatin Circuit



Unit (resistance: Ω, capacitance: F)

- Specifications of any and all SANYO products described or contained herein stipulate the performance, characteristics, and functions of the described products in the independent state, and are not guarantees of the performance, characteristics, and functions of the described products as mounted in the customer's products or equipment. To verify symptoms and states that cannot be evaluated in an independent device, the customer should always evaluate and test devices mounted in the customer's products or equipment.
- SANYO Electric Co., Ltd. strives to supply high-quality high-reliability products. However, any and all semiconductor products fail with some probability. It is possible that these probabilistic failures could give rise to accidents or events that could endanger human lives, that could give rise to smoke or fire, or that could cause damage to other property. When designing equipment, adopt safety measures so that these kinds of accidents or events cannot occur. Such measures include but are not limited to protective circuits and error prevention circuits for safe design, redundant design, and structural design.
- In the event that any or all SANYO products (including technical data, services) described or contained herein are controlled under any of applicable local export control laws and regulations, such products must not be exported without obtaining the export license from the authorities concerned in accordance with the above law.
- No part of this publication may be reproduced or transmitted in any form or by any means, electronic or mechanical, including photocopying and recording, or any information storage or retrieval system, or otherwise, without the prior written permission of SANYO Electric Co., Ltd.
- Any and all information described or contained herein are subject to change without notice due to product/technology improvement, etc. When designing equipment, refer to the "Delivery Specification" for the SANYO product that you intend to use.
- Information (including circuit diagrams and circuit parameters) herein is for example only; it is not guaranteed for volume production. SANYO believes information herein is accurate and reliable, but no guarantees are made or implied regarding its use or any infringements of intellectual property rights or other rights of third parties.

This catalog provides information as of February, 2000. Specifications and information herein are subject to change without notice.

This datasheet has been download from:

www.datasheetcatalog.com

Datasheets for electronics components.